







Scotty Firefighter Challenge Coin 2018







#### **Scotty Firefighter**

2065 Henry Ave West Sidney, British Columbia, Canada V8L 5Z6

**Phone** 250 656 8102 Toll Free 1 800 214 0141 Fax 250 656 8126 **Email** fire@scotty.com

f 🖸 scottyfire.com scotty.com scottypaddlesports.com

## **Contents**

#### **Backpacks**

BRAVO BACKPACK ALPHA BACKPACK **BACKPACK ACCESSORIES** HAND PUMPS

#### **Foam Systems**

FOAM EDUCTOR **BACKPACK SYSTEM ROLL & FOAM MOBILE FOAM SYSTEM** FOAM FACTORY/ FOAM APPLICATOR KITS FOAM-FAST™ **FOAM EDUCTORS** FOAM MIXING SYSTEMS

**6** SMOOTH BORE NOZZLES **8** FOG/STRAIGHT STREAM

9 NOZZLES

#### Gel

FIRE GEL KITS 10

#### **Wrenches**

12 HYDRANT/SPANNER/ DRUM & PAIL 14

16 18 19

## Nozzies Adapters, Aspirating foam nozzles 20 Connectors & Valves

**21** WATER THIEF **27 3-WAY VALVES** 28

22 SQUALL WALL™ 1/4 TURN QUICK CONNECTORS 28 ADAPTERS/CONNECTORS/

**23** REDUCERS PISTOL GRIP BALL SHUT OFF 30

### **Firefighting Extras**

**24** PILLOW TANKS 3/4" FORESTRY HOSE WINDER 31 **ROPE THROW BAG** 

All threaded items are available in NPSH, NH or BSP thread. Please specify when ordering.

GRP refers to Glass-reinforced plastic. It is a composite material of fibre-reinforced polymer.

## **Backpacks BRAVO** BACKPACK

Ultra-comfortable method to carry liquids used during fire fighting operations. Consists of a Cordura® high-visibility yellow outer shell with a replaceable flexible inner bladder. 3" wide fully padded and adjustable shoulder and sternum straps. Shoulder strap equipped with clip for pump storage when not in use. Spine protecting center padding. 2" wide waist belts which can be rolled up and stored in onboard pockets if not used. 2" wide carry handle on top of the backpack. Gear pocket on left hand side for storage of hand pump, shovels, etc. Equipment pocket for small item storage. Transparent window for label (display crew name/number) Backpack has a capacity of 6 gallons (22 L), weighs approximately 50lbs (22.7 kg)when full. Dimensions (empty) 24" H x 20" W.4" filling opening includes removable debris screen and lid with retaining strap. 3/4" GHT hose connection located at bottom center of backpack.

#### **COMPLETE SYSTEMS**

4000-BRAVO

Bravo Backpack, Water Hand Pump, 4' hose

4000F-BRAVO Bravo Backpack, Foam Hand Pump, 4' hose

#### **INDIVIDUAL PARTS**

4002B 4062 4000

4000F

Bravo Backpack 4' hose with quick connect

Water Hand Pump

Foam Hand pump









## **Backpacks**

ALPHA BACKPACK



**Foam Hand Pump** 

Manufactured from strong polyester fabric, protected by a thermoplastic polymer. 3" wide fully padded, adjustable shoulder and sternum straps. Shoulder strap equipped with clip for pump storage when not in use. 1" wide carry handle on top of the backpack. Backpack has a capacity of 5 gallons (19 L). Dimensions (empty) 25" H x 16.5" W. It weighs approximately 40lbs (18.2 kg) when full. 4" filling opening includes removable debris screen and lid with retaining strap. 3/4" GHT hose connection located at bottom center of backpack.

#### **COMPLETE SYSTEMS**

4000-BP

Alpha Backpack, Water Hand Pump, 4' hose,

4000F-BP Alpha Backpack, Foam Hand Pump, 4' hose

**INDIVIDUAL PARTS** 

4000

4062

**Water Hand Pump** 

4000F Foam Hand Pump

4002A Backpack only

4' hose with quick connect





## **Backpack ACCESSORIES**



#### **4004-YF Rocket Nozzle**

Adjustable nozzle produces super fine jet stream and a full cone fog spray. Standard 3/4" GHT. Flows at 1.25 GPM in straight stream. Effective reach of stream 30' (9 m) Jet, 15' (4.5 m) Full Cone. Will retrofit on all past Scotty Firefighter hand pumps. High visibility fluorescent yellow. Made of corrosion proof, glass fiber filled nylon.



#### **4003 3 GPM Aspirating Nozzle**

Aspirating nozzle for generating great foam bubble structure. Fits all Scotty Firefighter hand pumps. Standard 3/4" GHT. Effective reach of stream 25' (7.6 m). Made of corrosion proof, glass fiber filled nylon.



### 4062 4' Hose with Quick

Reinforced 4' clear Hose with Quick connect and 3/4" Female GHT fitting. Connects the backpack to the hand pump.







Single action pump with a brass inner chamber and piston. Outer pump sleeve made from super tough, engineering-grade polymer making it durable and lightweight. Incorporates easy to pump Duckbill check valve system. Adjustable nozzle produces super fine jet stream and a full cone fog spray. Effective reach of stream 30' (9 m) Jet, 15' (4.5 m) Full Cone 3/4" GHT Quick hose connection. Lightest firefighting hand pump available. Weighs just 22 oz to help reduce user fatigue. Total length is

26" (66 cm).

#### **4000F Foam Hand Pump**

All the components and features of the 4000 Water Hand Pump with the addition of a foam eductor, foam reservoir and aspirating nozzle. The 4000F eliminates the need to batch mix foam in the back pack. Each time the pump draws in water, foam concentrate is educted at 1% into the pump chamber. The aspirating nozzle generates foam when the pump is discharged. Foam reservoir will hold 17 fl oz (500 ml) of Class A Foam which will mix approximately 25 gallons (95 L) of water.

## **Backpack** FILL STATION

Provides a quick and easy method to refill Backpacks. Installs on any 11/2" water outlet. Connects to the pickup hose of any Scotty Backpack (¾ GHT). Consists of a 1 ½" Water Thief Tee, Double Female Connector (NPSH, NHT or BSP), 4' hose and Quick Connect shut off.

4002FILL-NPSH 4002FILL-NHT

NPSH Fill Station

NHT Fill Station



## **Pump Service** KITS



**4000SERV Service Kit** (for older model hand pumps.)



**4000SERV-DB Service Kit with** 

## Foam SYSTEMS

#### **COMPLETE SYSTEMS**

4020BP15	15 GPM - 57 I/min
4025BP30	30 GPM - 114 I/min
4030BP50	50 GPM - 190 I/min
4031SBP50	50 GPM - 190 I/min
4033BP70	70 GPM - 256 l/min
4034SBP70	70 GPM - 256 I/min
4035MBP70*	70 GPM - 256 l/min
4037MBP*	70 GPM - 256 I/min
4037FBP70*	70 GPM - 256 l/min

<sup>\*</sup> equipped with fog/straight stream nozzle S-denotes short barrel foam nozzle M-denotes medium expansion nozzle (4039MX)

## FOAM EDUCTOR BACKPACK SYSTEMS

With portable foam systems, every fire hose line becomes a foam line. For versatility and flexibility, Scotty has four different flow rates. ALL UNITS INCLUDE:

- Backpack with 5 gallon capacity.
   Foam pickup hose with shut off valve Quick Connector.
- Aspirating or fog/straight stream Nozzle with matching Foam Eductor.
- D-Handle shut off with Pistol Grip ball shut off, 1 ½" NPSH, NH or BSP threads.

#### A, B & C 4037FBP70

Backpack, 4' hose and eductor with fog/ straight stream nozzle

A, B & D

**4030BP50** Backpack, 4' hose and eductor with aspirating nozzle



## **4064** Optional Variable Checkvalve

The Eductor Backpack systems can be fitted with the 4064 Variable Checkvalve Foam Control Unit. This extra option gives the operator the ability to control the foam percentage being educted. The presets are OFF, .5%, 1% and 3%.

Custom settings are available, please call for details.







## Foam SYSTEMS

## 4045A-30 Roll & Foam Mobile Foam Attack System

Self-contained unit can transform any pressurized fire hose, water supply line or stand pipe into a fire fighting, foam generating station. Unit can be deployed and foam sprayed in under a minute. Suitable for industrial sites and installations, warehouse storage facilities, lumberyards, mines, shopping malls, schools, marinas, harbours or aircraft hangars. Can be configured for Class B foam. The system consists of a wheeled, 14 gallon capacity foam supply tank, 50' of flat hose, a 30 GPM Scotty foam eductor set at 1% for Class A Foam and 30 GPM aspirating Foam Nozzle with Pistol Grip Shut Off.

The 4045 is designed for a nominal operating pressure of between 50 and 150 PSI. The Supply Tank must be filled with foam concentrate prior to deployment. The threads on the swivel connector on the Eductor are standard 1 ½" NPSH thread type. A thread adapter is included to change to NH or BSP threads. The Eductor, Pistol Grip Shut Off and base of the nozzle are made from glass reinforced engineering grade nylon, making it extremely durable and resistant to corrosion. The 4045A-30 System weighs 22 lb. (empty) and measures 34" H x 19" W x 15 ½" D.











## Foam **SYSTEMS**

#### **FOAM APPLICATOR KIT**

Designed as an End of the Line hose attachment. Provides fast and easy delivery of Class A or Class B (AFFF) Foams. Standard fixed eduction rates of 1% or 3% (if specified).Ideal for applications in many environments; Fire Departments, Industrial Facilities, Storage Facilities, Marinas, Aircraft Hangers, etc. Manufactured from glass reinforced nylon for strength and durability.

#### **FOAM APPLICATOR KIT WITH VARIABLE PERCENTAGE CHECK VALVE**

Same specs as the Standard 4075 but with the added capability to change the foam percentage. The Variable Checkvalve can be set to OFF, 0.5%, 1% or 3%. Custom settings are available.

#### FOAM APPLICATOR KITS FOR 3/4" **GHT HOSE LINE**

Ideal for economical use of water without sacrificing fire fighting effectiveness. Great for use in situations where there are water limitations. Both 3 GPM and 8 GPM kits operate with a pressure of 40 PSI or greater.

4075-15	15 GPM Foam Applicator Kit
	1 ½" hose lines

4075-30 30 GPM Foam Applicator Kit 1/2" hose lines 4075-50 50 GPM Foam Applicator Kit

1 ½" hose lines 70 GPM Foam Applicator Kit 4075-70

1 ½" hose lines 4074 Empty 1.3 gallon (5L) container with cap and seal 4075-15V 15 GPM Foam Applicator Kit

1 ½" hose lines 4075-30V **30 GPM Foam Applicator Kit** 

1 1/2" hose lines 50 GPM Foam Applicator Kit 4075-50V 1 ½" hose lines

70 GPM Foam Applicator Kit 4075-70V 1 1/2" hose lines

4075-8

4075-3 3 GPM Foam Applicator Kit 3/4" forestry/garden hose

8 GPM Foam Applicator Kit 3/4" forestry/garden hose



4075-8



4075-50V



4075-3

#### 4039-15FF Foam Factory Transforms any pressurized fire hose or water

supply line into a foam generating station. A fire crew can arrive at an incident where a quick layer of foam is required, such as a spill or haz-mat situation, attach a supply hose and place the foam where it is needed. The unit can be left unattended to create a blanket of foam over a large area. The system consists of a 15 GPM Scotty Foam Eductor set for either 1% for Class A Foam or 3% for Class B Foam, a Fog Nozzle with Medium Expansion Attachment, a ball shut off with 1 1/2" swivel connection mounted on a cap and a pickup assembly for a 5 gallon pail. The Foam Factory is designed for a nominal operating pressure of between 50 and 150 PSI. Please specify standard NPSH, NH or BSP thread when ordering.



## Foam SYSTEMS

#### FOAM-FAST™ FOAM SYSTEMS

Simple and effective method of deploying Foam-Fast™ wetting agent onto a fire scene. To operate, open the inlet side of the mixing chamber, insert a Foam-Fast™ cartridge, reseal the inlet end cap, attach to a supply hose and spray Class A foam. The foam cartridge will dilute into the water flow and emerge through the Aspirating Nozzle. Foam-Fast™ cartridges are produced by Perimeter Solutions, makers of Phos-Chek® Foam. Available in multiple flow rates (see chart below) for ¾" GHT and 1½" NH, NPSH or BSP threaded hose lines. A 4010-MINI will convert a Scotty 4000 Water Hand Pump into a foam generator. Comes with an aspirating Nozzle and uses 3" long cartridges.



4010-3	Mixer, shut off and 3 GPM nozzle, uses 6" cartridges	³¼" GHT
4010-15	Mixer, pistol grip ball shut off and 15 GPM nozzle, uses 12" cartridges	1 ½" NHT, NPSH or BSP
4010-30	Mixer, pistol grip ball shut off and 30 GPM nozzle, uses 12" cartridges	1 ½" NHT, NPSH or BSP
4010-50	Mixer, pistol grip ball shut off and 50 GPM nozzle, uses 12" cartridges	1 ½" NHT, NPSH or BSP
4010-MINI	Mixing unit for Scotty 4000 Water Hand Pump, includes 3 GPM foam nozzle, uses 3" cartridges	<sup>3</sup> / <sub>4</sub> " GHT
4010-FOGLF	Mixer, pistol grip ball shut off, and 15-50 GPM Fog/Straight stream nozzle, uses 12" cartridges	1 ½" NHT, NPSH or BSP
4010-FOGHF	Mixer, pistol grip ball shut off, and 50-100 GPM Fog/Straight stream nozzle, uses 12" cartridges	1½" NHT, NPSH or BSP



#### **FOAM EDUCTORS**

Fits 1 ½" hose lines and are available in 5 flow rates. Comes with standard Checkvalve set for a fixed 1% eduction ratio. Checkvalves are available, upon request, for 0.5% or 3% eduction rates. Match to Scotty aspirating Nozzles of the same flow rate. Can be mounted at the pump or in End of the Line position. Maximum downstream hose length of 150' when mounted at the pump.

4060-15	15 GPM Foam Eductor
4060-30	30 GPM Foam Eductor
4060-50	50 GPM Foam Eductor
4060-70	70 GPM Foam Eductor
4060-95	95 GPM Foam Eductor

## VARIABLE PERCENTAGE CHECKVALVE

Designed to fit all Scotty 4060 Eductors. Controls the percentage of foam concentrate. Four control positions: Off, 0.5%, 1% and 3%. Suitable for eduction of Class A and Class B (AFFF) foam concentrates. They can be retrofitted onto Scotty 4060 Eductors. When ordering checkvalves, the flow rate of the eductors must be specified. Custom settings are available, please call for details.

4064	
4065	

For use with 3/4" GHT Foam pickup Hose

For attaching to 1.3 gallon jugs, used in 4075 Foam Kits

#### **FOAM PICKUP HOSE SYSTEMS**

4' foam hose with 18" pickup spike. Drop into any container or bucket. 10" foam hose and cap assembly for five gallon pails. Includes 3/4" GHT shut off valve.

A 4060 Foam Eductor

**B 4062PICKUP5** 5 gallon pickup hose system

C 4062SPK18 4' hose with 18" suction tube pickup hose system

**D 4060V** Foam Eductor with variable check valve

**E 4065** Variable check valve for 4075 Foam kits

**F 4064** Variable check valve for 3/4" GHT foam pickup hose





### 4070 Foamcheck Pro Foam Concentrate Meter

Displays real-time measurement of the percentage of Class A foam concentrate in hose lines. Senses foam concentration 60 times a second. Calibration is a simple two step process. Sealed, weather-proof housing

is suitable for harsh environments. Display console measures 5.7"H x 3.8"L x 2.3"W. Includes display console, 1½" Sensor Tee with NPSH, NH OR BSP threads with 5' long connection cable. Self powered by 2 AA batteries (included). Maximum operating pressure of 300 PSI. Automatic power down after 30 min. to save battery life.

17

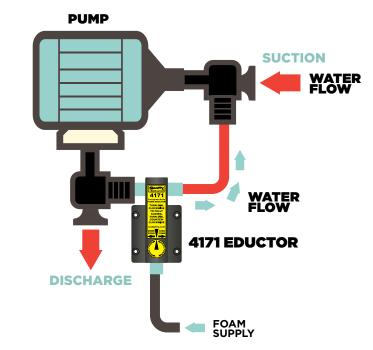
4010-FOGHF 4010CART12PC SCOTTY | FIREFIGHTING PRODUCTS

### **FOAM EDUCTOR & MIXER**



	(15 gpm, 57 L/min) DIAL TURNS		© (50 gpm, 189 L/min) DIAL TURNS
0.15	1/2	0.25	3/4
0.3	1/2	0.5	1 1/2
0.75	1	0.75	3
1	2	1	4 1/2
2	4	2	7
3	5	3	8 1/2
SCOTTY 402	<b>5</b> (30 gpm, 114 L/min)	SCOTTY 403	<b>3</b> (70 gpm, 265 L/min)
FOAM %	DIAL TURNS	FOAM %	DIAL TURNS

SCOTTY 4033	(70 gpm, 265 L/min)
FOAM %	DIAL TURNS
0.25	1
0.5	2
0.75	4
1	5 1/2
2	8
3	9 1/2
	0.25 0.5 0.75



TOTAL STATE OF THE PART OF THE
4171KIT Around-The-Pump Foam Eductor and Mixer
Educts foam concentrate into hose lines
through a pump's suction and discharge sides.
Will educt concentrates at percentages of 0%
to 3.75% at flow rates from 15 to 125 GPM at 100
PSI Maximum operating pressure of 300 PSI

Educts foam concentrate into hose lines through a pump's suction and discharge sides. Will educt concentrates at percentages of 0% to 3.75% at flow rates from 15 to 125 GPM at 100 PSI. Maximum operating pressure of 300 PSI. Includes an 18" pressure hose and a 48" foam pickup hose. Use stock code 4171KIT to include one 11/2"Cast Aluminum Connecting Tee and one 2" Cast Aluminum Connecting Tee.

**Foam Eductor** 

& MIXER



4171 Foam Eductor with pressure & foam pickup hoses

Foam Eductor with pressure & foam pickup hoses and 2 connecting tees

Foam Eductor only

3

0.15

4072-15	15 GPM Mini Foam Eductor, with pressure & foam pickup hoses
4072-30	30 GPM Mini Foam Eductor, with pressure & foam pickup hoses
4072-50	50 GPM Mini Foam Eductor, with pressure & foam pickup hoses
4072-70	70 GPM Mini Foam Eductor, with pressure & foam pickup hoses

4072-15KIT	15 GPM Mini Foam Eductor,
	with pressure & foam pickup
	hoses & 2 connection tees
4072-30KIT	30 GPM Mini Foam Eductor,
	with pressure & foam pickup
	hoses & 2 connection tees
4072-50KIT	50 GPM Mini Foam Eductor,
	with pressure & foam pickup
	hoses & 2 connection tees
4072-70KIT	70 GPM Mini Foam Eductor,
	with pressure & foam pickup
	hoses & 2 connection tees



4171 Shown on a CET skid unit

#### 4072KIT Mini Foam Eductor/ Mixer Kit

Around-The-Pump foam system for smaller portable water pumps. Like the larger 4171, the unit is mounted between the discharge and suction side of a pump. The 4072KIT comes with two  $1\,\%$ " NPSH cast aluminum swivel tees. Set for preset eduction ratios of: OFF .2%, .5%, .7% and 1%. The 4072 is available for flow rates of: 15, 30, 50 and 70 GPM.

Please specify GPM rate when ordering.

18

## Foam

NOZZLES

#### **ASPIRATING NOZZLES**

Manufactured from engineering grade, composite polymers for durability at the fire scene. All  $1\frac{1}{2}$ " Scotty aspirating Nozzles include a double female connector, NPSH, NHT or BSP.

NOZZLI	INLET TYPE	SIZE	FLOW RATE	OF STREAM	PRESSURE	DIMENS LENGTH	WEIGHT
4003	GHT female	³¼" 19 mm	3 GPM 11.36 LPM at 60 PSI	25 ft/8 m at 60 PSI	200 PSI	5.60" 142.20 mm	0.15 lbs 0.06 kg
4015	GHT female	³⁄₄" 19 mm	8 GPM 30.3 LPM at 60 PSI	35 ft/10 m at 60 PSI	200 PSI	10.00" 254.00 mm	0.20 lbs 0.10 kg
4020	NPSH, NHT or BSP	1½" 38 mm	15 GPM 56.8 LPM at 100 PSI	60 ft/18 m at 100 PSI	200 PSI	17.38" 441.45 mm	0.75 lbs 0.34 kg
4025	NPSH, NHT or BSP	1½" 38 mm	30 GPM 113.6 LPM at 100 PSI	60 ft/18 m at 100 PSI	200 PSI	17.38" 441.45 mm	0.75 lbs 0.34 kg
4030	NPSH, NHT or BSP	1½" 38 mm	50 GPM 189.3 LPM at 100 PSI	60 ft/18 m at 100 PSI	200 PSI	21.50" 546.10 mm	1.10 lbs 0.50 kg
4031	NPSH, NHT or BSP	1½" 38 mm	50 GPM 189.3 LPM at 100 PSI	60 ft/18 m at 100 PSI	200 PSI	14.75" 374.65 mm	0.75 lbs 0.34 kg
4033	NPSH, NHT or BSP	1½" 38 mm	70 GPM 265.0 LPM at 100 PSI	60 ft/18 m at 100 PSI	200 PSI	21.50" 546.10 mm	1.10 lbs 0.50 kg
4034	NPSH, NHT or BSP	1½" 38 mm	70 GPM 265.0 LPM at 100 PSI	60 ft/18 m at 100 PSI	200 PSI	14.75" 374.65 mm	0.75 lbs 0.34 kg
4036	NPSH, NHT or BSP	1½" 38 mm	95 GPM 359.6 LPM at 100 PSI	60 ft/18 m at 100 PSI	200 PSI	21.75" 552.45 mm	1.15lbs 0.52 kg





**4005C Penetrator nozzle** 



4032-50/ 4032-100 Smooth bore nozzle



**4044-YF Revolver nozzle** 



**4006-RD Pincher nozzle** 



4006-RD-SO Pincher nozzle with 4080

#### PENETRATOR NOZZLE

1/4" tip opening for penetrating deep into the forest duff. Tip opening can be bored out for higher flow. Includes double female fitting to provide female thread connection. 1 1/2" (38 mm) NH, NPSH or BSP threads. Maximum operating pressure 150 PSI.

4005C 1.5" 4005A 1.5"

1.5" NPSH Penetrator Nozzle

1.5" NHT Penetrator Nozzle

#### **SMOOTH BORE NOZZLE**

Direct a solid stream of water to its maximum reach with the pressure available. Manufactured from engineering grade polymers. Very lightweight, extremely durable and absolutely corrosion proof. Available in 50 GPM and 100 GPM sizes. 1 ½" Female NPSH, NH or BSP threads. Maximum operating pressure 150 PSI.

4032-50

50 GPM 1.5" NPSH Smooth Bore Nozzle

4032-50A

4032-100

50 GPM 1.5" NHT Smooth Bore Nozzle

100 GPM 1.5" NPSH Smooth Bore Nozzle

4032-100A

100 GPM 1.5" NHT Smooth Bore Nozzle

#### **REVOLVER MULTI-FLOW NOZZLE**

Outer barrel rotates easily to provide flow rates of 3, 6, 9 and 12 GPM. Also includes off setting. Suitable for Class A or Class B Foams. 1.5" Female NPSH, NH or BSP Threads. Maximum operating pressure 150 PSI.

4044-YF

1.5" NPSH Penetrator Nozzle

#### **PINCHER DUAL PATTERN NOZZLE**

Flexible tipped nozzle that the user can simply squeeze between the fingers to change the spray pattern from a straight stream to a fan or slot pattern. 1.5" Female NPSH, NH or BSP threads. 60 GPM at 100 PSI. Stream straightener included to decrease flow turbulence and increase the reach of stream. It is rated for pressures up to 200 psi.

4006-RD 4006A-RD 1.5" NPSH Pincher Nozzle
1.5" NHT Pincher Nozzle

## **Combination** NOZZLES

#### **FOG/STRAIGHT STREAM NOZZLE**

Easy adjustable, durable, light weight and maintenance free. It creates a perfect, wide, fine mist in fog mode and has excellent reach of stream; 80' at 100 PSI in straight mode. It is available in a high flow (50-100 GPM) and a low flow (15-50 GPM) model. Nozzle shuts off past straight stream. Both flow rates are available in 1.5" NPSH, NH, or BSP female threads. This nozzle can be used with foam or gel products.

#### FOG/STRAIGHT STREAM NOZZLE WITH D-HANDLE PISTOL GRIP **SHUT OFFS**

Designed for use with In Line Foam Eductors (with no shut off capability) Available in high flow (50-100 GPM) and low flow (15-50 GPM). 4037 units include a Pistol-grip, ball shut off. Suitable for Class A and Class B foams. Comes with 11/2" NHT, NPSH or BSP swivel connections. For the nozzle only (with no shut off capability), use stock codes: 4035-HF and 4035-LF.

4035-HF
4035-HFA
4035-LF
4035-LFA
4038-HF
4038-HFA
4038-LF
4038-LFA

	50 GPM to 100 GPM	1.5" NPSH
A	50 GPM to 100 GPM	1.5" NHT
	15 GPM to 50 GPM	1.5" NPSH
4	15 GPM to 50 GPM	1.5" NHT
	50 GPM to 100 GPM	1.5" NPSH
Α	50 GPM to 100 GPM	1.5" NHT
	15 GPM to 50 GPM	1.5" NPSH
4	15 GPM to 50 GPM	1.5" NHT

4037-HF	50 (
4037-HFA	50 (
4037-LF	15 G
4037-I FA	15 G

50 GPM to 100 GPM	1.5" NPSH
50 GPM to 100 GPM	1.5" NHT
15 GPM to 50 GPM	1.5" NPSH
15 GPM to 50 GPM	1.5" NHT

#### **MEDIUM EXPANSION (MX) FOAM ATTACHMENT**

Designed to fit the Scotty 4035, 4037 and 4038 Fog Nozzles. Also fits the UFS 1575 Fog Nozzle. Generates a thick stream of medium expansion foam for car or tire fires, haz-mat or any situation where a thick and smothering foam blanket is required. Quickly lays down a foam firebreak for forest and grassland fires.

4039-MX MX Foam Attachment only 4039MX-HF MX Foam attachment with 4035-HF 4039MX-LF MX Foam Attachment with 4035-LF





#### **4004-YF-SO ROCKET NOZZLE WITH SHUT OFF**

Adjustable nozzle produces super fine jet stream and a full cone fog spray. 3/4" full flow shut off valve included. Standard 3/4" Female GHT. Flows at 1.25 GPM in straight stream. Effective reach of stream 30' (9 m) Jet, 15' (4.5 m) full cone. Made of corrosion proof, glass fiber filled nylon.

## **Fire Gel** KITS







# Wrenches & FIREFIGHTING TOOLS

**▲ 4579-YF** Super Spanner Hydrant Wrench

**B 4577-YF** Spanner/Gas Wrench

C 4578-YF-61 Drum & Pail Wrench

for 61 mm lids

**D 4578-YF** Drum & Pail Wrench for

70 mm lids

**E 4580** Wrench mounting bracket for

4578 & 4579 wrenches

## SUPER SPANNER HYDRANT WRENCH

Operates standard 1 ½" and 1 ½" pentagon fire hydrant nuts. Opens large and small bungs on 55 gallon drums. Fits hose couplers ranging from 3" (76 mm) up to 7" (178 mm). 4 and 5" Stortz fittings. Opens standard 70 mm caps on 5 gallon foam concentrate containers. Municipal gas cock shut off. Oxygen tank shut off and quick release snap hook. Fits optional 4580 Mounting Bracket Weighs 14 oz (400 g) and is 17 ¾" (450 mm) long.

#### **SPANNER/GAS WRENCH**


Used to tighten and loosen 1" (25 mm) to 3" (76 mm) hose coupler fittings. Made from tough GRP in a high visibility yellow colour. Opens standard 70 mm caps on 5 gallon foam concentrate containers. Includes a municipal gas and oxygen tank shut off. Spark and corrosion proof, with quick release snap hook. Weighs just 2  $\frac{9}{4}$  oz (79 g) and is 7  $\frac{1}{2}$ " (190 mm) long.


#### **DRUM & PAIL WRENCH**


Opens and closes the caps found on standard 5 gallon foam pails. Works for the large and small bungs on 55 gallon drums. Made of GRP in high visibility yellow and is spark and corrosion proof. Fits optional 4580 Mounting Bracket Weighs 6.5 oz (185 g) and is 10" (254 mm) long. 4578-YF-61 opens 61 mm lids

#### **WRENCH BRACKET**

Mounting Bracket for the Scotty 4578 and 4579 Wrenches. Simple snap clip secures Wrench in place on a wall or in a cabinet, etc. Can be installed vertically, horizontally or at virtually any angle.







E











## **Adapters, Connectors**

& VALVES



#### **4040YF Water Thief**

Fits onto 1 1/2" hose line to provide an extra 3/4" GHT outlet. Made of high visibility, light weight GRP. Ideal for sprinkler and forestry mop up operations.



**4040YFSO Water Thief with Shut Off** 

4040 Water Thief with the addition of a  $\frac{3}{4}$ " GHT shut off.



4040-QC-SO Water Thief with 1/4 turn connectors

Water Thief with 1/4 turn quick connects and 3/4" shut off valve.

## Adapters, Connectors & VALVES



#### **4050-YF 3-Way Valve**

**NPSH Threads** 

Light weight water distribution device. New valve handle accepts Stortz adapters. Durable construction, made of GRP. Built in "weep" feature to help prevent silt blockage. 2 x 1 ½" male x 1 x 1 ½" female NH or NPSH threads. Rated for 300 PSI safe working pressure.



#### 4050QC3 3-Way Valve with 1/4 turn connectors

Available with 1/4 turn quick connects. Rated for 300 PSI safe working pressure.



#### **4055YF 3-Way Connector**

Similar to the 4050, without valve. GRP construction, light weight. 2 x 1 ½" male x 1 x 1 1/2" female NH or NPSH threads. Available with Forestry 1/4 Turn Quick Connects affixed, stock code 4055QC3. Rated for 300 PSI safe working pressure.







#### **4089M Male Quick Connect**

**4089F Female Quick Connect** 



#### **4089YM Male Quick Connect**

#### 1/4 TURN QUICK CONNECT

Used by Forestry Crews for decades to connect hose lays quickly. Made of GRP, they are durable, lightweight and will never corrode or seize like traditional aluminum QTQC's. Eliminates problems associated with incompatible threads and speeds the connecting of hoses, nozzles and appliances.

4089YF	Female	Quick	Connect



#### 4051 11/2" CONNECTING TEE

 $1\frac{1}{2}$ " x  $1\frac{1}{2}$ " x  $1\frac{1}{2}$ " connecting tees available in NPSH, NH or BSP threads. Available with rigid 1.5" female inlet (4051 & 4051A) or a swivel 1.5" female inlet (4051SWV & 4051SWVA)

4051 4051SWV 3 x 1 ½" NPSH Threads
2 X 1 ½" Male x 1 ½"
Swivel Female NPSH Threads



#### 4056-F & 4056-QC

#### Squall Wall™

Appliance for a pressured water line, creates a wall of water to help wet and protect. Can create a wall of water 40' wide and 20' high. Secure with three screws or a single spike in the ground. Flow rates available: 15, 30 and 50 GPM. Available with 1½" male or with female threads (with double female connector).



## Adapters, Connectors & REDUCERS

All Scotty Firefighter's adapters, connectors and reducers are made from tough, lightweight engineering grade polymers. They are very durable and resistant to corrosion.

#### **ADAPTERS**

4084 1½" Female NPSH x 1½" Male NHT (38 mm F NPSH x 38 mm M NHT)

4084AC 1½" Female NHT x 1.5" Male NPSH

#### **DOUBLE FEMALE CONNECTORS**

4085	1 1/2" NPSH x 1 1/2" NPSH
4086	1 ½" NPSH x 1 ½" NHT
4086AA	1 ½" NHT x 1 ½" NHT

## DOUBLE FEMALE SWIVEL CONNECTORS

	1½" NPSH x 1-½" NPSH
4088	1½" NHT x 1-½" NHT
	1½" NHT x 1 ½" NPSH

#### **DOUBLE MALE CONNECTORS**

4091	1½" NPSH x 1 ½" NPSH
4091AA	1½" NHT x 1 ½" NHT
4091AC	1½" NHT x 1 ½" NPSH

#### **REDUCERS**

4076	1 ½" Female NPSH x 1" Male NHT
4076-34	1 ½" Female NPSH x 3/4" Male GHT
4076-34F	1 ½" Female NPSH x 3/4" Female GHT
4077	1 ½" Female NHT x 1" Male NHT
4077-34	1 ½" Female NHT x 3/4" Male GHT
4077-34F	1 ½" Female NHT x 3/4" Female GHT
4082	1 ½" Male NHT x 1" Female NHT
4082AC	1 ½" Male NHT x 1" Female NPSH
4083	1 ½" Male NPSH x 1" Female NPSH



4084 Adapter/Thread Changer (female to male)



**4085 Double Female Connector** 



**4087 Double Female Swivel Connector** 



**4091 Double Male Connector** 



**4082 Reducer** 



4076-34 Reducer



**4076-34F Reducer** 

# Adapters, Connectors & VALVES

#### **PISTOL GRIP BALL SHUT OFF**

Lightweight, easy-grip ball shut off valve. Finger grooved hand grips for better comfort. Connects to 1 1/2" fire hose, or with a 4082/4083 reducer, a 1" hose line. Manufactured from tough, corrosion free, glass reinforced polymers. Available in NH(4080A), NPSH or BSP(4080B) threads. Handle Grips for the 4080 are available in black, blue, orange and yellow (eg.4080GRPSBLUE, ORG, or YEL).



NPSH outlet

4080A 1 ½" Female NHT Inlet and 1-½" Male

#### **D-HANDLE BALL SHUT OFF**

Same feature as the pistol grip ball shut off without the grip.



4081

4081A

1 1/2" Female NPSH Inlet and 1-1/2" Male NPSH outlet

1 1/2" Female NHT Inlet and 1-1/2" Male

## Additional EQUIPMENT

#### **PILLOW TANKS**

Designed to carry and/or store water for use at fire scenes and incident sites. Available in capacities of 132 US gallon (500 L) and 264 US gal (1000 L). Made from fabric reinforced materials. Includes 2" NPSH ball valve, removable 5" wide cap and reinforced corner brackets for tie downs. Not approved for potable water.

4550-500 500 L (132 US gal)

58" x 64" (Empty) 4550-1000 1000 L (264 US gal) 58" x 106" (Empty)



**782** Safety Whistle







#### 300BK/300YL Tarp Clips

Powerful locking jaws provide ultimate gripping power.



#### 4100 3/4 " Forestry **Hose Winder**

Save time and effort with the Scotty Hose Winder. An effective and easy



**4093 Rescue Rope Throw Bag** High Visibility, 660lb test, buoyant rope.



to use system to recover and wind up 50' flat hose lines. Drains and cleans debris off the hose as it is wound up creating a tight hose roll for compact, tidy storage.



